# KUDOS SHOWERING SOLUTIONS



ultimate10

COLLECTION 2024



# ultimate10

# Walk-ins

Creating a beautiful walk-in enclosure could not be easier, with so many panel sizes and fixing options, you can create virtually any style, shape or size. Available as standard in a Silver/Chrome or Matt Black finish as well as a range of special finishes. Let your imagination run wild and create the ultimate showering space with the Kudos ultimate shower panel system.

ultimate 10mm over-bath panels also available see page 44

#### Features & Benefits:

- + Lifeshield<sup>™</sup> easy clean glass coating
- + 13 flat panel sizes
- + 1950mm high (exc. fittings) 1985mm high (inc. fittings)
- + Glass to floor gasket to minimise silicone
- + Easy fit dry-seal wall post, requiring no silicone
- + Available in a number of colour finishes

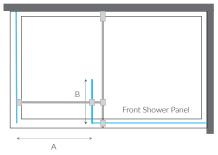


# Functional and stunning ultimate deflector panels.

# **Deflector Panels**

Designed to contain the majority of over-spray and splashing within the showering area, Kudos ultimate deflector panels are available in three styles, each option is able to be retro-fitted and can be added at a later date if required.

Enjoy the pleasure and appearance of a walk-in shower even where space is at a premium. With the ability to fit a deflector panel it is now possible to create a functional and stunning enclosure even as small as 1200mm\*.



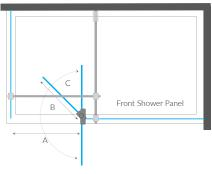
A = Rec min access 500mm

B = 265mm

# Fixed Deflector Panel:

Supplied with fixings to connect to standard fixing kit recess or corner. This 255mm fixed deflector panel provides a 90° angled barrier to prevent splashing outside of the showering area.

Not suitable for use with angled or ceiling fixing kit. Not for use with curved panels

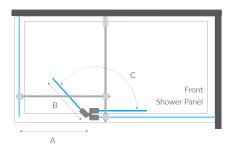


- A = Rec min access 500mm
- B = 300mm or 400mm
- C = 180° rotation for easy access

## **Hinged Deflector Panel:**

Available in 300 and 400mm widths in both 8&10mm glass thickness, the hinged deflector rotates through  $180^\circ$  for easy access. Featuring heavy duty hinges with crystal clear seals for minimalist appearance. Available in both 8&10mm glass thickness and featuring heavy duty hinges and crystal clear vertical seal.

Suitable for use with flat and curved panel enclosures and all ultimate fixing kits



A = Rec min access 500mm

B = 300mm

C = 135° rotation stops at optimum position for maximum overspray protection

# Fold-Away Hinged Deflector Panel:

Designed to fit neatly behind the front panel when not in use, the 300mm Fold-Away deflector panel stops at a  $45^{\circ}$  angle to the front panel when in use to provide the optimum protection from over-spray. Available in both 8 & 10mm glass thickness.

Suitable for use with flat panel enclosures and all ultimate fixing kits

Note: All ultimate Hinged Deflector Panels are handed please suffix codes with LH or RH. All illustrations show Right Hand option.

\*Please note that whilst deflector panels will contain a significant amount of overspray they are not intended to be watertight so some water may leave the showering area (particularly with smaller configurations).



# Ultimate coloured glass finishes creating the perfect enclosure.

# Coloured 10mm Glass Panels

4 colour finishes in 5 panel sizes, these 10mm wet room panels will make a statement in any bathroom.

#### Features & Benefits:

- + 10mm toughened safety glass
- + 1985mm high (including fixings)
- + Treated with LifeShield for easy cleaning
- + Foldaway deflectors available
- + Covered by the Kudos Lifetime guarantee
- + Made in Britain

	Product Codes					
Width	Bronze Tint	Smoke Grey	Satin (Frosted)	Smoke Grey With Satin Frosted Band		
700mm	10WP700BG	10WP700GR	10WP700SA	10WP700GRSA		
800mm	10WP800BG	10WP800GR	10WP800SA	10WP800GRSA		
900mm	10WP900BG	10WP900GR	10WP900SA	10WP900GRSA		
1000mm	10WP1000BG	10WP1000GR	10WP1000SA	10WP1000GRSA		
1200mm	10WP1200BG	10WP1200GR	10WP1200SA	10WP1200GRSA		

# Coloured 10mm Fold Away Deflector Panels

Kudos ultimate fittings are available in Chrome/Silver,
Matt Black, Brushed Nickel and Brushed Brass. In addition
Polished Gold, Polished Bronze, Brushed Bronze, Gun
Metal and White are available to special order.

# Features & Benefits:

- + 10mm toughened safety glass
- + 1985mm high (including fixings)
- + Treated with LifeShield for easy cleaning
- + Special order item, please allow upto 4 weeks for delivery.
- + Covered by the Kudos Lifetime guarantee
- + Made in Britain

## **Glass Colour Finishes**







Smoke Grey with Satin Frosted Band

	Product Codes			
Deflector Colours	10mm Fold Away Deflector Panel (Left Hand)	10mm Fold Away Deflector Panel (Right Hand)		
Chrome With Satin (Frosted) Glass	10WPFADPLHSA	10WPFADPRHSA		
Chrome With Smokes Grey Glass	10WPFADPLHGR	10WPFADPRHGR		
Chrome With Bronze Tint Glass	10WPFADPLHBG	10WPFADPRHBG		
Chrome With Smoke Grey & Satin (Frosted Band Glass	10WPFADPLHGRSA	10WPFADPRHGRSA		
Matt Black With Satin (Frosted) Glass	10WPFADPLHSAMBK	10WPFADPRHSAMBK		
Matt Black With Smoke Grey Glass	10WPFADPLHGRMBK	10WPFADPRHGRMBK		
Matt Black With Smoke Grey & Satin (Frosted) Band Glass	10WPFADPLHGRSAMBK	10WPFADPRHGRSAMBK		
Brushed Brass With Bronze Tint Glass	10WPFADPLHBGBRG	10WPFADPRHBGBRG		




# ultimate10

# Glass to glass corner post

Introducing the new glass to glass corner post, this addition to our modular wet room panel range allows you to choose between either a minimalist approach (using the ultimate corner to corner seal) or a more traditional look and feel using the glass to glass corner post.

## Features & Benefits:

- + To be used with ultimate wet room panels
- + 1985mm high (including fittings)
- + Available in 9 colour finishes
- + Covered by the Kudos Lifetime Guarantee




# ultimate10

# Interconnector & mirrored décor panel

Designed to be used alongside the ultimate wet room panel range, the interconnector allows you to connect two panels together, enabling you to create either a larger enclosure or incorporate some of our coloured/ mirrored glass options into your design.

## Features & Benefits:

- + To be used with ultimate wet room panels
- + 1985mm high (including fittings)
- + Available in 9 colour finishes
- + Covered by the Kudos Lifetime Guarantee



# Create the walk-in that is perfect for your bathroom.

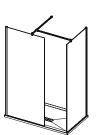
# Flat Panel Configurations



#### Recessed

- 1 x Glass Panel
- 1 x Wall Post
- 1 x Front Panel Fixing Kit\*

### \*Standard, Ceiling or Angled



#### Corner

- 1 x Glass Panel (Front)
- 1 x Glass Panel (Side)
- 2 x Wall Posts
- 1 x Front Panel Fixing Kit\*
- \*Standard, Ceiling or Angled



Open Ended

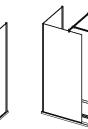
- 1 x Glass Panel
- 1 x Wall Post
- 1 x Front Panel Fixing Kit\*

\*Standard, Ceiling or Angled



- 1 x Glass Panel
- 2 x Front Panel Fixing Kits\*

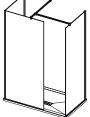
\*Standard



Corner (glass to glass)

- 1 x Glass Panel (Front)
- 1 x Glass Panel (Side)
- 1 x Wall Post
- 1 x Front Panel Fixing Kit\*

\*Standard, Ceiling or Angled



Three Sided

- 1 x Glass Panel (Front)
- 2 x Glass Panels (Side)
- 2 x Wall Posts
- 1 x Front Panel Fixing Kit\*
- 1 x Side Panel Fixing Kit\*
- 1 x Corner Seal

\*Standard, Ceiling or Angled

# 10mm Flat Panels

### Codes & Dimensions

Panel Sizes*	Product Code 10mm Glass	
200mm Glass Panel	10WP200	
300mm Glass Panel	10WP300	
400mm Glass Panel	10WP400	
500mm Glass Panel	10WP500	
600mm Glass Panel	10WP600	
700mm Glass Panel	10WP700	
760mm Glass Panel	10WP760	
800mm Glass Panel	10WP800	
900mm Glass Panel	10WP900	
1000mm Glass Panel	10WP1000	
1100mm Glass Panel	10WP1100	
1200mm Glass Panel	10WP1200	
1400mm Glass Panel	10WP1400	
Glass to Glass Corner Seal	10WPCS	

\*Sizes shown are nominal. All panels are undersized by 45mm to allow for tiling when fitting to shower trays. When choosing your panel size we recommend allowing access of approx. 500 mm.

Ultimate flat panel walk-in enclosures can be fitted to tiled floors or most standard shower trays, however if fitting to a shower tray for complete peace of mind we recommend using a Kudos Kstone or the stunning

# Fixing Kits

To secure your shower panel we offer a number of fixing options. For maximum stability we recommend the Standard fixing kit, available for both front panel and side panels. However, if it is not possible to use this style of fixing, we also offer an angled fixing kit in 2 sizes or a glass to ceiling support which can be cut to the desired length.



Angled Fixing Kit



Ceiling Fixing Kit



Standard Fixing Kit.

# Fixings & Deflector Panels

Description	Silver/Chrome *Product Code	Matt Black Product Code	Brushed Brass Product Code	Brushed Nickel Product Code
Wall Post for Flat Glass Panels	10WPK	10WPKMBK	10WPKBRG	10WPKBRN
Front Panel Fixing Kit Standard (1000mm)	10WPFPFK	10WPFPFKMBK	10WPFPFKBRG	10WPFPFKBRN
Glass to Glass Corner Seal	10WPCS	-	-	1-
Interconnector	10WPIC	10WPICMBK	10WPICBRG	10WPICBRN
Front Panel Fixing Kit (1500mm)	10WPFPFK150	10WPFPFK150MBK	10WPFPFK150BRG	10WPFPFK150BRN
Side Panel Fixing Kit	10WPSPFK	10WPSPFKMBK	10WPSPFKBRG	10WPSPFKBRN
Glass to Ceiling Fixing Kit	10WPGC	10WPGCMBK	10WPGCBRG	10WPGCBRN
Angled Fixing Kit (300mm)	10WPGW30	10WPGW30MBK	10WPGW30BRG	10WPGW30BRN
**Angled Fixing Kit (500mm)	10WPGW50	10WPGW50MBK	-	-
**Fixed Deflector Panel 10mm Glass	10WPDEFP	10WPDEFPMBK	-	-
**Hinged Deflector Panel (300mm) 10mm Glass †	10WPHINDP	10WPHINDPMBK	-	-
**Hinged Deflector Panel (400mm) 10mm Glass †	10WPHINDP400	10WPHINDP400MBK	-	-
Fold Away Deflector Panel (300mm) 10mm Glass †	10WPFADP	10WPFADPMBK	10WPFADPBRG	10WPFADPBRN

<sup>\*</sup> Please add the following codes to your product code when ordering a colour option:

Polished Gold (PG), Polished Bronze (PB), Brushed Bronze (BRB) Gun Metal (GM) and White (WH).

All are special order items, please allow 8 weeks

# \*\* Only available in Chrome and Matt Black

† Hinged and Fold-away deflector panels are handed please suffix codes with LH or RH

# Colour Finishes

Kudos ultimate fittings are available in Chrome/Silver, Matt Black, Brushed Nickel and Brushed Brass. In addition Polished Gold, Polished Bronze, Brushed Bronze, Gun Metal and White are available to special order.

### **Standard Colour Finishes**



## Special Order Colour Finishes\*



**Kudos Shower Products Ltd** 

Elmsfield Park, Holme Cumbria LA6 1RJ United Kingdom

Telephone: +44 (0)1539 564040 Fax: +44 (0)1539 564141 Email: sales@kudosshowers.co.uk

www.kudosshowers.co.uk